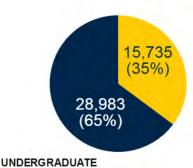


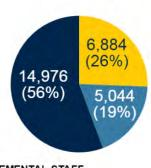
ARBOR CAMPUS SNAPSHOT - FALL 2016

Students



44,718 TOTAL **STUDENTS**

Faculty & Staff

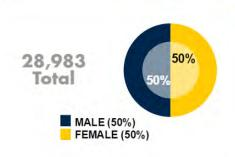


26,904 TOTAL

GRADUATE / PROFESSIONAL

SUPPLEMENTAL STAFF

UNDERGRADUA







HAILING FROM **88** COUNTRIES







14% speak english as a second language

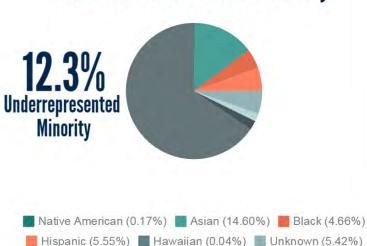


OVER 1,800 UG STUDENTS WITH DISABILITIES RECEIVE SER

UNDERGRADUATE STUDENTS - Continued

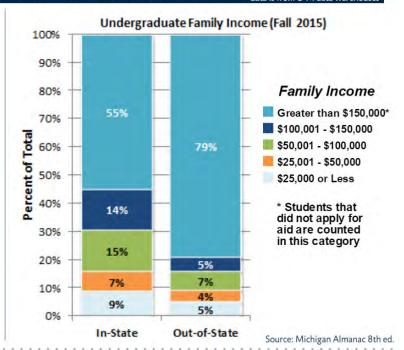
*Unless otherwise noted, Snapshot data is from U-M data warehouses

Domestic Students - Race/Ethnicity

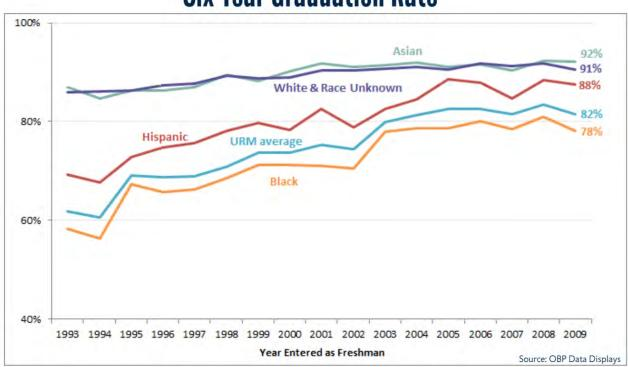


Two or More URM (1.84%) Two or More non-URM (2.24%)

White (65.49%)



Six Year Graduation Rate



28% WORK 10+ HOURS
PER WEEK

79% Participate in Student clubs & Organizations

Source: UMAY 2015

53% Perform community Service & Volunteer

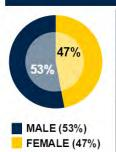
Source: UMAY 2015

88% FEEL THAT THEY BELONG AT U-M



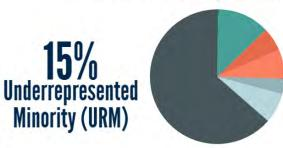
GRADUATE & PROFESSIONAL STUDENTS

*Unless otherwise noted, Snapshot data is from U-M data warehouses



30% INTERNATIONAL HAILING FROM 108 COUNTRIES

Domestic Students - Race/Ethnicity





49%
MASTERS

17%

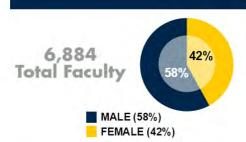
34%

TERS PROFESSIONAL

DOCTORAL

■ Native American (0.32%) ■ Asian (12.49%) ■ Black (5.61%)
■ Hispanic (7.09%) ■ Hawaiian (0.08%) ■ Two or More (3.61%)
■ Unknown (7.23%) ■ White (63.57%)

ANN ARBOR CAMPUS FACULTY



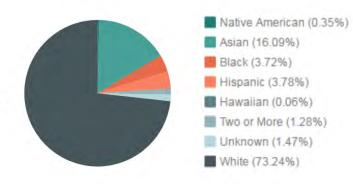
43% TENURED & TENURE TRACK

48 AVERAGE AGE



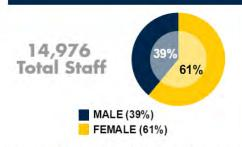
Domestic Faculty - Race/Ethnicity

8% Underrepresented Minority



Source: Human Capital Report

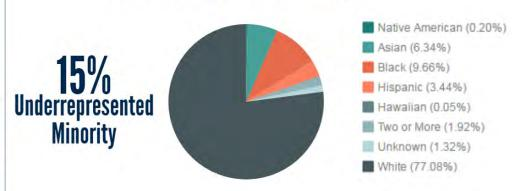
ANN ARBOR CAMPUS STAFF







Domestic Staff - Race/Ethnicity



Source: Human Capital Report